

# ARCHITECTURAL DOOR HARDWARE

2023/2024

() sylvan

2

5 °°

0

3

6

9

#

1

4

7

C

www.sylvan.co.nz





## about G D Rutter

G D Rutter Ltd was founded in 1930 by George Daniel Rutter, as an importing agent specialising in builder's hardware. Three generations and 93 years later G D Rutter Ltd has grown to be one of New Zealand's leading suppliers of door and cabinet hardware to the hardware trade under the Sylvan brand name.


Throughout the 93 years of business there has always been a strong family influence with the emphasis on customer satisfaction and product quality. Now G D Rutter Ltd is managed by the 3 grandsons of George Daniel, who have grown up with hardware products and being involved in the business from a very young age. This early involvement in hardware products has ensured that the leadership of G D Rutter Ltd has strong product and technical knowledge together with superior customer service, these qualities set our company apart from many other hardware suppliers in New Zealand.

Designing and sourcing products that suit your environment is a key aspect of the Sylvan brand. Our design and engineering team puts a great deal of effort into ensuring the products we supply meet New Zealands building standards and their intended purpose.

Our range of hardware products are available from all leading hardware stores, throughout New Zealand. Don't hesitate to contact us if you have any queries regarding any product within the Sylvan range.



0





#### smart locks and accessories 🚯 sylvan () sylvan WARRANTY\* SL36E SL40E 2 2 YEARS ELECTRONIC **Digital Smart Lock Digital Smart Lock** 2 1 3 • For Wooden and • For Wooden and Aluminium doors Aluminium doors 5 • Adjustable latch 60-70mm • 30, 35, 40, 45, 60 & 70mm 0.0 • Door thickness 35-60mm locks sold separately 8 9 • Hole prep size 54mm • Door thickness 35-65mm IP55 rated IP55 rated 1 0 • Finish: Black, Silver • Finish: Black, Silver $\bullet$ $\bullet$ Î \* 123 456 789 123 456 789 0 $\bigcirc$ $\bigcirc$ CARD CARD APP Smart Hub Enabled\* () sylvan 2 2 3 5 6 WARRANTY\* C1.0 SL39E 2 2 YEARS YEARS 8 Smart Dead Lock 0 • For Wooden and Aluminium doors Adjustable deadbolt 60-70mm • Door thickness 35-55mm SL41E • Hole prep size 54mm IP55 rated **Digital Smart Lock** • Locked by pressing the # key • Finish: Black, Silver For Wooden and • • Aluminium doors 60mm Mortice Lock included Î ∦ 123 456 789 • Door thickness 35-60mm Ò sulvon IP55 rated Smart Hub Enabled\* • Finish: Black, Silver $\bullet$ SMART Sylvan Smart Disc Smarthub\* enabled, connect multiple smart locks to the HUB Ŷ 123 456 789 ∦ same device within a 10 meter range\*\*. Ō • Programmable as a RF card $\bigcirc$ ÷ for any Sylvan Smart Lock. sylvan \*sold separately \*\*depending on structure and signal interference. APP Smart Hub Enabled\* • Overall size 2.6 x 2.6mm Card

www.svlvan.co.nz

## smart locks and accessories





Î

APP

Î

Smart Hub Enabled\*



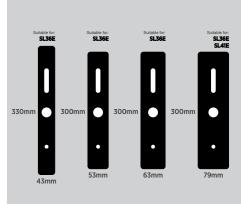






#### Smart Lock Scar Plate

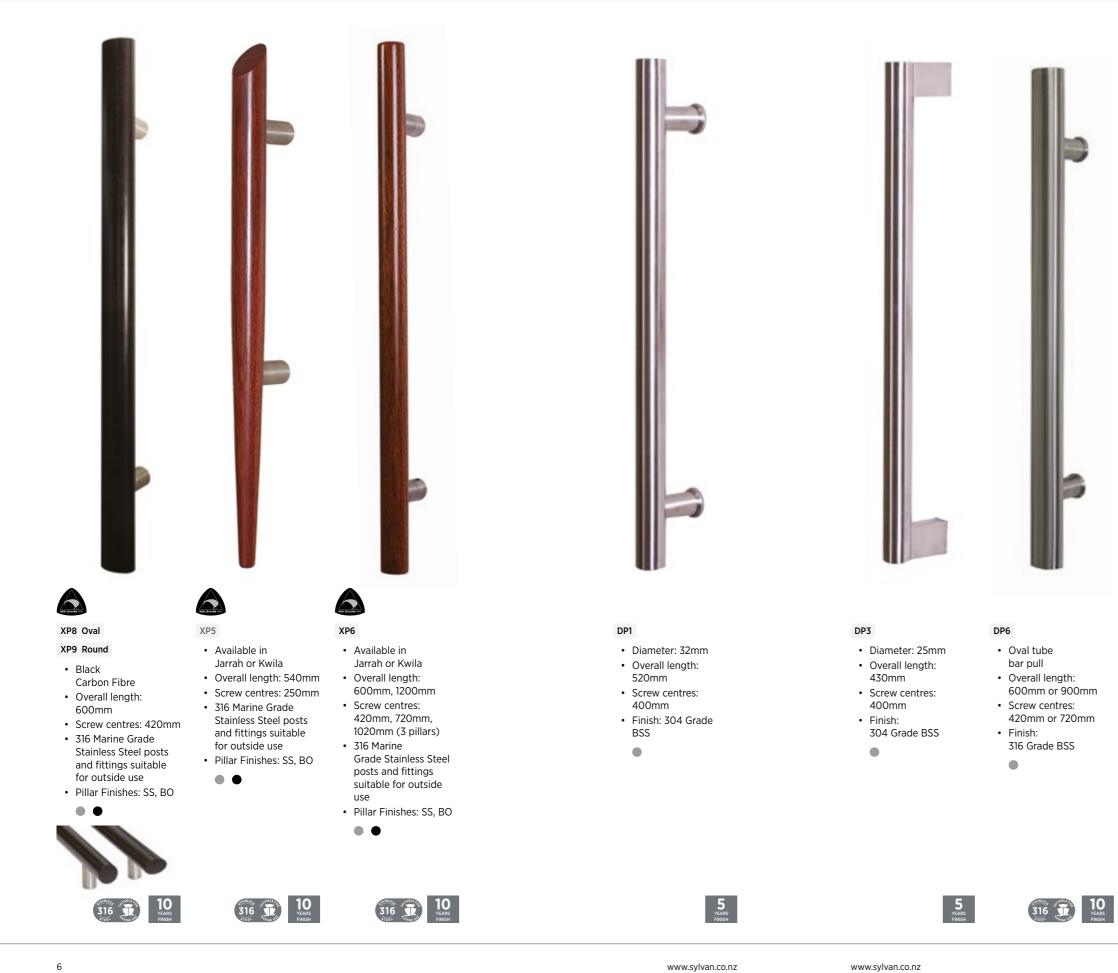
- Scar Plates are designed to cover a range of holes and suitable for Sylvan SL36 & SL41 electronic Smart Locks
- Finish: Black, Stanless Steel



## expression door pulls

## () sylvan

## () sylvan



## stainless steel door pulls





#### Rectangular

DP4

tube pull

600mm

 $\bullet$ 

Profile:

- 40mm x 20mm • Overall length:
- Screw centres: 580mm • Finish: 316 Grade BSS, Black (special order)

#### DP5

- Rectangular tube bar pull Profile:
- 40mm x 20mm • Overall length:
- 600mm · Screw centres:
- 450mm • Finish:
- 316 Grade BSS, Black (special order)
- $\bullet$   $\bullet$

#### DP7

- Offset rectangular tube pull
- Profile: 40mm x 20mm
- Overall length: 600mm
- Screw centres: 580mm
- Finish: 316 Grade BSS







## entrance kits

#### Kit Includes, Mortice Lock, Euro Cylinder, Double Turn, Escutcheon



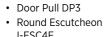




#### FDKIT1

- Kit Includes:
- Door Pull DP1
- Round Escutcheon I-ESC4E
- Round Double Turn I-TTD4 Euro Mortice Sashlock
- 60mm backset S785/60 • Euro Cylinder & Turn
- 68mm overall





- I-ESC4E Round Double Turn
- I-TTD4 Euro Mortice Sashlock 60mm backset

FDKIT3

10 YEARS

5 YEARS

Kit Includes:

S785/60 • Euro Cylinder & Turn 68mm overall

- FDKIT5
- FDKIT4 Kit Includes:
- Door Pull DP4
  - Square Escutcheon I-ESC5E
    - Square Double Turn I-TTD5
    - Euro Mortice Sashlock 60mm backset S785/60
    - Euro Cylinder & Turn 68mm overall

10 YEARS 316

- Kit Includes:
- Door Pull DP5 Square Escutcheon
- I-ESC5E Square Double Turn
- I-TTD5 Euro Mortice Sashlock 60mm backset

68mm overall

• Euro Cylinder & Turn

S785/60

#### Kit Includes:

Door Pull DP600

FDKIT6

- Round Escutcheon I-ESC4E
- Round double turn I-TTD4
- Euro Mortice Sashlock 60mm backset S785/60 • Euro Cylinder & Turn
- 68mm overall

www.svlvan.co.nz





#### S201.S

- Mechanical digital entrance lock
- suitable for residential use.
- Easy code programmable lock
- Supplied with a 60mm backset
- Door thickness 35-55mm
- Not suitable for use in high salt and sulphur environments.
- Finish: Satin Chrome Plate





## Push and pull plates

#### 304 grade stainless steel, suitable for commercial or residential use.



- Produced in 1.8mm Stainless Steel
- 300 x 100 x 1.8mm face fixed.
- · Embossed wording.
- · Solid stainless steel handle
- · Includes all stainless steel fixing screws
- Finishes: Stainless Steel, Black (PP1 & PP3 Only)
- •

# Digital Locks

() sylvan

#### Ideal for entrance doors, garages, sheds, shared spaces.

## entrance components







## entrance kits

## 🚺 sylvan

## () sylvan

## Double Turn Kit

#### The kit includes the following items:

- Euro escutcheon square or round
- 5 pin euro cylinder and turn (6 pin available on request)
- Overall length: cylinder 68mm for 5 pin • Euro profile mortice lock S785: 60mm backset, 85mm key and turn separation, 21.5mm single throw deadbolt, reversible latch bolt, key retraction of latch
- Double thumb turn with 27mm knob
- Maximum door thickness: 32-45mm
- Plates: 56.5 x 56.5mm square option, 56.5mm diameter round option
- Finish: SNP



HSI-TTD5K



1+

Outside



Outside

HSI-TTD4K

**C**4



Inside

**C**4



# Centro Entrance Kits

#### All Centro lever handle shapes are available in kit form.

#### The kit includes the following items:

- Centro selected lever handle on a long backplate
- 5 pin euro cylinder and turn (6 pin available on request)
- Overall length: cylinder 68mm for 5 pin
- Euro profile mortice lock S785: 60mm backset, 85mm key separation, 21.5mm single throw deadbolt, reversible latch bolt, key retraction of latch

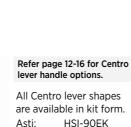
FDKIT4

• Door thickness: 32-45mm









HSI-90EK HSI-91EK Monza: HSI-92EK Savona: HSI-93EK Como: HSI-94EK Andora: Murano: HSI-95EK Trento: HSI-85EK



- Operation: Latch operated by thumb lever from outside. Round knob inside
- · Security: Heavy duty double cylinder deadbolt with reinforced security rose
- Door thickness: 34-57mm Backset: Adjustable 60 or 70mm

## Centro Entrance Kits

#### All Centro lever handle shapes are available in kit form.

#### The kit includes the following items:

- · Centro selected lever handle on a small backplate
- Euro escutcheon (round or square)
- 5 pin euro cylinder and turn (6 pin available on request)
- Overall length: 68mm for 5 pin
- Euro profile mortice lock S785: 60mm backset, 85mm key and turn separation, 21.5mm single throw deadbolt, reversible latch bolt, key retraction of latch Door thickness: 32-45mm
- Plates: 56.5 x 56.5mm square option, 56.5mm diameter round option • Finish: SNP

Asti:

Monza:

Savona:

Como:

Andora:

lever handle options

available in kit form.

Murano: HSI-95RK

HSI-90RK

HSI-91RK

HSI-92RK

HSI-93RK

HSI-94RK

Outside Outside Refer page 12-16 for Centro All Centro lever shapes are



## entrance kits



#### EH710

- · Material: Brass
- 295mm overall for handle
- 208mm b/c
- Finish: SCP





- EH710 & EH707 require 54mm holes through door required for deadbolt and handleset
- EH805 requires a 51mm hole through door.
- EH707 Adjustable bottom hole spacing from 200-230mm c/c from latch.







## centro series

# () sylvan

## () sylvan

Savona





Privacy option





No handing required

Como

Andora I-94R



No handing required

options.

• Passage & Privacy lever furniture

• Rose diameter: 56mm x 56mm

• 60mm latch backset is included with all

• Privacy function is available by integrated privacy on

the rose of the handle or Privacy function by separate

turn and emergency release. Refer page 20 for turn

Concealed screw fixing

Passage & Privacy sets



Privacy option



Lever keyhole

- Lever keyhole stamped • Use with Sylvan S717, S795 Lever key mortice locks, either 2" or 3" lock body
- 57mm spacing between spindle and lever keyhole • Finish: SNP

- Use with Sylvan S735 euro key
  - Use with Sylvan S725 euro cylinder and turn
  - 48mm spacing between spindle and euro keyhole

I-92L



Como





## Andora





#### Euro keyhole Euro profile keyhole stamp

- mortice lock, either 2" or 3" lock body
- double cylinder or S725 euro
- · Finish: SNP

- I-94BK

Door thickness 30-50mm

- All curved lever dummy trim handles are handed refer page 58 for handing diagram
- Dummy trim can be installed back to back for use on French doors
- Finish: SNP all handle shapes, Graphite - Savona, Asti only

• •

10 7.5 YEARS MECHANICAL 42 mm B/C 20mm DIA

## centro series













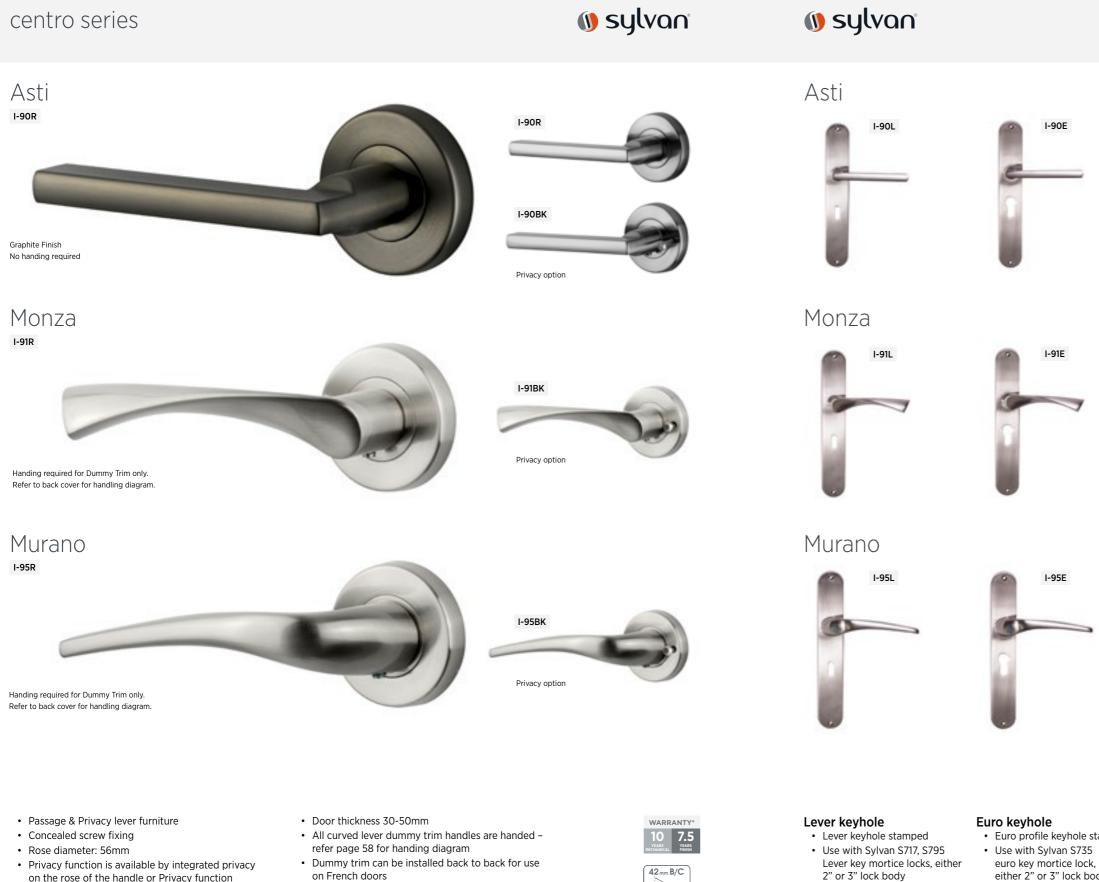
#### Euro keyhole 85mm

- Euro profile keyhole stamp
- Use with Sylvan S785, S726 euro mortice lock
- Use with Sylvan S725 euro double cylinder or S725 euro cylinder and turn
- 85mm spacing between spindle and euro keyhole
- Finish: SNP

#### 

#### Unpunched

- Unpunched backplate suitable for use in passage situation
- Use with Sylvan MLS latch -60 or 70mm
- Finish: SNP
- All handles overall backplate measurements: 45mm (w) x 240mm (h)



- on the rose of the handle or Privacy function by separate turn and emergency release. Refer page 20 for turn options.
- 60mm latch backset is included with all Passage & Privacy sets
- Finish: SNP all handle shapes,
- Graphite Savona, Asti only

• •



20mm DIA

- 2" or 3" lock body
- 57mm spacing between spindle and lever keyhole • Finish: SNP

- Euro profile keyhole stamp euro key mortice lock, either 2" or 3" lock body
- Use with Sylvan S725 euro double cylinder or S725 euro cylinder and turn
- 48mm spacing between spindle and euro keyhole • Finish: SNP

## centro series













#### Euro keyhole 85mm

- Euro profile keyhole stamp
- Use with Sylvan S785,
- S726 euro mortice lock • Use with Sylvan S725 euro
- double cylinder or S725 euro cylinder and turn
- 85mm spacing between spindle and euro keyhole
- Finish: SNP

#### Unpunched

- Unpunched backplate suitable for use in passage situation
- Use with Sylvan MLS latch - 60 or 70mm
- Finish: SNP
- All handles overall backplate measurements: 38mm (w) x 239mm (h)

## 🚯 sylvan

## () sylvan



spindle and euro keyhole • Finish: SCP

• Finish: SCP

- Rose diameter: 56mm
- 60mm latch is included with all Passage & Privacy sets
- Door thickness 30-56mm

## ultimo series



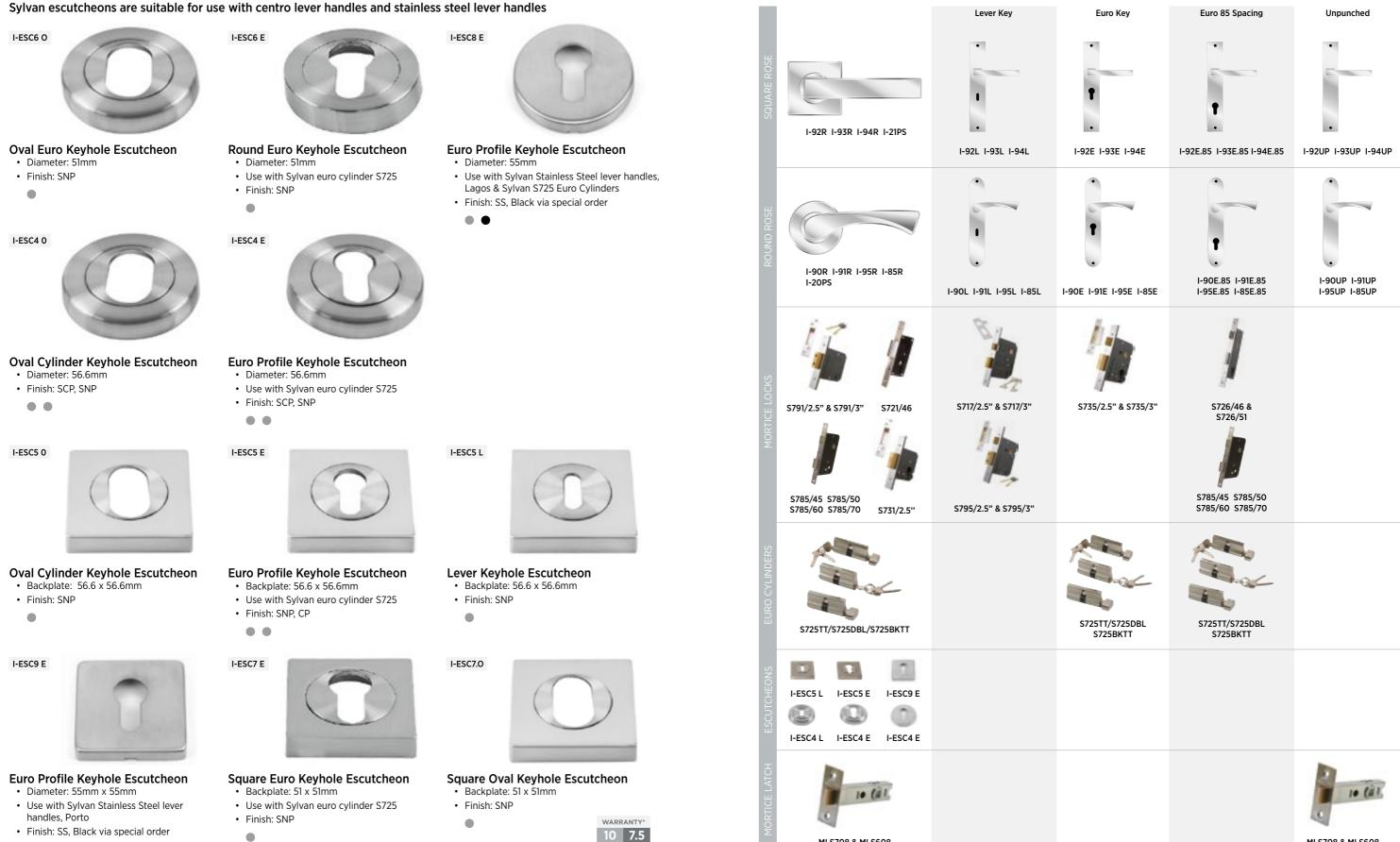
- Finish: Stainless Steel, Black



## centro series accessories

## 🚺 sylvan

## () sylvan



- Finish: SS, Black via special order

www.svlvan.co.nz

MLS708 & MLS608

## centro components chart

19

MLS708 & MLS608

## bathroom privacy

# () sylvan

WARRANTY\*

10 7.5 YEARS YEARS MECHANICAL FINISH

## () sylvan

## Privacy for bathrooms



#### **Bathroom Privacy Turn**

- Thumb turn and emergency release
- Diameter: 56.6mm
- Spindle: 6mm
- Concealed screw fixing
- Finish: SS



#### **Bathroom Privacy Turn**

- Thumb turn and emergency release
- Backplate: 56.6 x 56.6mm
- Spindle: 6mm
- Concealed screw fixing
- Finish: SNP

## Thumb turns



- Spindle: 6mm star design Backplate: 51mm
- Finish: SNP



I-TT6

**Bathroom Privacy Turn** 

• Diameter: 51mm

• Spindle: 6mm

• Finish: SNP

• Turn and emergency release



#### **Bathroom Privacy Turn**

- Thumb turn and emergency release
- Diameter: 56.6mm
- Spindle: 6mm
- Concealed screw fixing
- Finish: SNP









## Privacy Kits for Bathrooms



Kit Includes: I-TT4

HSI-Bathset

Round turn/ backplate and emergency release; (56.6mm)

I-BATH 2 60mm latch, Spindle: 6mm, if 70mm latch required order HSI-BATHSET4 Finish SNP

#### HSI-Bathset 2 Kit Includes:

I-TT5 Round turn, square backplate and emergency release; (56.6mm)

I-BATH 2 60mm latch, Spindle: 6mm, if 70mm latch required order HSI-BATHSET5

Finish SNP

## Double turn sets

I-TT9 Square Turn Double turn, round backplate • Spindle: 6mm star design Spindle: 8mm Backplate: 51mm Backplate: 56.6mm WARRANTY\*

www.svlvan.co.nz

10 7.5

20

**Bathroom Privacy Turn** • Turn and emergency release Backplate: 51 x 51mm • Spindle 6mm • Finish: SNP







• Finish: SNP



• Finish: SNP







## centro accessories





#### HSI-Bathset 6

Kit Includes:

I-TT6 Round turn/ backplate and emergency release; (51mm)

I-BATH 2 60mm latch, Spindle: 6mm

Finish SNP



#### HSI-Bathset 7

Kit Includes:

#### I-TT7

Round turn, square backplate and emergency release; (51mm)

I-BATH 2 60mm latch. Spindle: 6mm

#### Finish SNP







#### Double turn, square backplate

- Spindle: 8mm
- Backplate: 56.6mm
- Finish: SNP

Rockford

**Tubular Leverset** 

# () sylvan

## () sylvan

WARRANTY\*

10 7.5 YEARS YEARS

( **L)** SECUREFIX

Tubular Leverset

Newton



#### ET E39ET

- Functions: Entrance, Bathroom,
- Matching deadbolt available EDB6
- Backset: Adjustable 60 or 70mm
- Finish: SCP

for use on French doors

#### Passage, Dummy Trim • Door thickness: 30-45mm

- Handing: Not required

## Oakland

Tubular Leverset



BK E46BK



PS E46PS / DT E46DT



- Functions: Entrance, Bathroom, Passage, Dummy Trim
- Door thickness: 30-45mm
- Matching deadbolt available EDB5

A PS E16PS A DT E16DT

- Securefix technology provides added strength
- Passage, Privacy & Dummy trim
- Door thickness: 30-45mm
- Concealed screw fixing
- E16 complies with NZ disability standards
- Standard 54mm hole prep
- Beaumont

#### **Tubular Leverset**



PS E15PS A DT E15DT

- Securefix technology provides added strength
- Passage, Privacy & Dummy trim
- Door thickness: 30-45mm
- Concealed screw fixing
- Standard 54mm hole prep
- 60-70mm adjustable latch

• 60-70mm adjustable latch

• Easy to install

• Finish: SNP

to back for use on French doors

• Dummy trim handles can be installed back

- Dummy trim handles can be installed back
- to back for use on French doors
- Easy to install
- Finish: SNP







BK E16BK

BK E15BK

## select series



• Dummy Trim can be back to back

· Low rotation latch. Solid construction • Turn button to operate entrance and bathroom functions from the inside



PS E39PS / DT E39DT

Handing required for dummy only. Refer page 58 for handling



 Backset: Adjustable 60 or 70mm • Handing: Only required for Dummy Trim • Dummy Trim can be back to back

for use on French doors

- Low rotation latch. Solid construction
- Turn button to operate entrance and bathroom functions from the inside • Finish: SNP

## classic series

## 🚯 sylvan

**C**4

54.....



## Dalton

NEW

Tubular Leverset





WARRANTY\*

10 2 YEARS YEARS

BK E64BK

#### ET E64ET

- Functions: Entrance, Bathroom, Passage, Dummy Trim
- Door thickness: 30-45mm
- Backset: Adjustable 60 or 70mm
- Handing: Not required
- Dummy Trim can be back to back for use on French doors
- Low rotation latch

Denver

**Tubular Leverset** 

- Suitable for DIY and trade, removable handles for easy installation
- Concealed screw fixing on all functions
- Turn button to operate entrance and bathroom functions from the inside • Finish: Black
- •



APS E64PS ADT E64DT





#### ET E60ET

- Functions: Entrance, Bathroom, Passage, Dummy Trim
- Door thickness: 30-45mm
- Backset: Adjustable 60 or 70mm
- Handing: Not required
- Dummy Trim can be back to back for use on French doors
- Low rotation latch

- Suitable for DIY and trade, removable handles for easy installation
- Concealed screw fixing on all functions • Turn button to operate entrance and
- bathroom functions from the inside
- Finish: SCP



BK E60BK



A PS E60PS A DT E60DT



Tubular Leverset



#### ET E50ET

- Handing: Not required
- for use on French doors
- · Low rotation latch

## Seattle

**Cylindrical Leverset** 

- Chassis: Threaded on both sides for easy alignment and solid fixing

PS E30PS / DT E30DT



## classic series

- handing diagram • Finish: SCP

25

## classic series

## 🚯 sylvan

**C**4

ALIKE

54 mm

WARRANTY\*

5

## () sylvan

## Houston

#### Tubular Leverset



ABK E37BK



PS E37PS / DT E37DT



- Functions: Entrance, Bathroom, Passage, Dummy Trim
- Door thickness: 30-45mm • Backset: Adjustable 60 or 70mm
- Handing: Not required • Dummy Trim can be back to back for use on French doors
- Low rotation latch

- Suitable for DIY and trade, removable
- handles for easy installation · Concealed screw fixing on all functions
- Turn button to operate entrance and
- bathroom functions from the inside · Finish: SCP

e sylvan ...

# planning your next project?

find our full range and more online



## www.sylvan.co.nz





## aluminium door lever handles


## superior series

## 

**54** 

 $\bigcirc$ 

## 





#### Curved Lever Set on 62mm Rose 3009

- Passage Lever Set
- Back plate diameter: 62mm
- Projection: 52mm facefixed
- Manufactured in: Brass
- Finishes: Polished Brass, Satin Chrome (ex stock)



Victorian Lever Set

#### 3094

- Passage Lever Set
- 150 x 42mm
- Manufactured in: Brass
- Finishes: Matt Black,
- Polished Brass, (ex stock) Satin Chrome, Antique Copper, Chrome (Special Order in)
- $\bullet \bullet \bullet \bullet \bullet$

 $\bigcirc$ 

**54** 

## superior series



#### Face Fixed Knob on 52mm Rose 3010

- Passage door knob
- 55mm diameter
- 73mm projection

- Manufactured in: Brass
- Finish: Polished Brass, Satin Chrome (ex stock)



#### Victorian Lever on Dovetail

#### 4176

- Passage Lever Set
- 200 x 48mm
- Manufactured in: Brass
- Finishes: Matt Black, Polished Brass, Satin Chrome, (ex stock) Antique Copper, Chrome (Special Order in)





 $\bigcirc$ 

## deadbolts

## () sylvan

## () sylvan

## deadbolts

#### Double or single cylinder





#### Single Cylinder Deadbolt

- Operation: Key from outside. Thumb turn inside
- Backset: Adjustable 60 or 70mm
- Door thickness: 35-50mm
- Keying: May be keyed in pair with Sylvan entrance sets
- Finishes: PB, SS

EDB5



WARRANTY\*

**C**4

5

ALIKE

EDB2



- Operation: By key from either side
- Backset: Adjustable 60 or 70mm
- Door thickness: 35-45mm • Keying: May be keyed in pair
- with Sylvan entrance sets
- Comes complete with one-way fixing screws to prevent the lock from being removed from the inside • Finishes: AB, PB, SS
- • •





#### Single Cylinder Deadbolt

- Operation: Key from outside. Thumb turn inside
- Designed to match Oakland Entrance
- Backset: 60 or 70mm
- Hardened steel roller
- Door thickness: 35–50mm
- Concealed screw fixing
- Finish: SNP





#### Single Cylinder Deadbolt

- Operation: Key from outside. Thumb turn inside
- Designed to match Newton Entrance
- Backset: 60 or 70mm
- Hardened steel roller
- Door thickness: 35–50mm
- Concealed screw fixing
- Finish: SCP



## Quest **Cylindrical Knobset**





ET E71ET DC E71DC

- Entrance, Bathroom, Passage, Dummy Trim • Door thickness: 29-45mm
- Backset: 60 & 70mm latches supplied
- Handing: Reversible
- Chassis: Threaded on both sides for easy alignment and solid fixing • Push button and panic release on Entrance and Bathroom inner knob

A PS E71PS 🖊 DT E71DT

## Vita

#### **Cylindrical Knobset**





APS E91PS ADT E91DT

- Functions: Entrance, Bathroom, Passage, Dummy Trim
- Door thickness: 29-45mm
- Backset: 60 & 70mm latches supplied
- Handing: Reversible • Dummy Trim fixed from back of door Chassis: Threaded on both sides for easy alignment and solid fixing

www.svlvan.co.nz





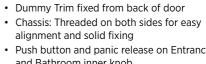
ET E91ET

EDB6

## knobset







BK E71BK

• Finishes: SS, PB or AB (Combination set not available in AB)





- Push button and panic release on Entrance and Bathroom inner knob
- Finishes: SS or PB

## knobsets

## 🚯 sylvan

## () sylvan

## globe

**Tubular Knobset** 





amos

📕 BK E61BK

Dummy Trim

Tubular Knobset

- Functions: Entrance, Bathroom, Passage, Dummy Trim
- Door thickness: 32-50mm
- Backset: 60 or 70mm latch



A PS UE67PS 🖊 DT UE67DT

- Dummy Trim fixed from back of door
- Supplied in boxed packs only. Not available in blister pack





ABK UE67BK

- Turn button to operate entrance and bathroom functions from the inside
- Finishes: SS

DT E61DT

• Finish: SS

PS Passage Latch





metal





wood



LS5RIM

Rimu knob, Gold Plated or Antique Brass base

LS5PINAB

Pine knob, Antique Brass base LS5WHITEG

White knob, Gold Plated base



LS1

Rimu knob, Florentine Bronze base



ET Entrance Lock

• Functions: Bathroom, Passage,

• Door thickness: 30-50mm

Latch bolt operated by key from outside, by knob inside. Inside handle always active. Deadlocking latch bolt.



#### DC Entrance Lock

Both knobs locked and unlocked by key. Deadlocking latch bolt.





• Suitable as a replacement for door

• Backset: 60-70mm adjustable

hardware with existing spindle holes

BK Bathroom Lock

PS E61PS

from 10 to 30mm

For bedroom, bathroom For interior doors not or toilet. Inside push

## requiring locking. Knobs

are always active.



for use on French doors

#### DT Dummy Trim

Fixed knob for wardrobe and cupboard doors. Use with roller bolt, magnetic catch or similar.



• Dummy Trim can be back to back



www.svlvan.co.nz

## knobs



#### LS76

Die-cast hammered Bronze knob and base Die-cast White knob and base







#### LS7

Rimu knob, Gold Plated or Antique Brass base





LS9

White knob, Gold Plated or White base

Note: All knobs shown on this page have concealed screw fixing, are supplied with a 7.6mm spindle. Latch – MLS or ML7 sold separately, see page 36.



## mortice locks





#### **3 Lever Mortice Lock** S717/2.5" S717/3"

- Backsets: 45mm & 58mm Brass deadbolt operated by key from either side
- Latch bolt by knob or lever from either side
- 96 Key differs • Finish: Brass or NP

ALIKE

forend & striker plate 



#### **5 Lever Security** Mortice Lock S795/2.5" \$795/3"

- Backsets: 45 & 58mm
- Latch bolt reversible without opening case
- Deadbolt throws 16mm with one key turn • 1000 Key differs
- Anti pick cartridge
- Brass or SS forend & striker plate

S791/2.5" S791/3"

• Backsets: 45 & 58mm

• Bolt throw 16mm with

• SS forend & striker plate

one key turn

• 1000 key differs

Antipick cartridge





# 🚺 sylvan

## Euro Profile Mortice Lock

#### S785

- Backset: 45, 50, 60, 70mm
- 85mm key and turn separation
- 21.5mm single throw deadbolt
- Reversible latch bolt
- Key retraction of latch
- Strike box available
- on request
- SS forend KIT A

#### **Euro Profile** Mortice Lock S735/2.5"

\$735/3"

- Backsets: 45mm & 58mm • Latchbolt reversible
- without opening case
- Deadbolt throws 16mm with one key turn
- Brass or SS forend & striker plate

#### **Euro Profile Security** Mortice Deadlock

\$731/2.5" \$731/3"

- Backsets: 45 and 58mm • Bolt throws 16mm with
- one key turn Cylinders sold separately,
- refer page 30 Brass or SS forend & striker plate

# 🚯 sylvan

#### **Euro Profile** Deadlock

S721/46

- Euro profile cylinder deadlock
- Backset: 30mm Bolt throw: 15mm with
- one key turn · Latchbolt: SS forend

#### **Euro Profile** Mortice Sashlock S726/46 S726/51

- Backsets: 30 or 35mm
- Latchbolt: Brass, reversible without opening the case
- Special feature: Latchbolt
- can be withdrawn by an extra key turn
- Deadbolt: Brass head, Steel latch
- Forend: SS

#### Euro Cylinder Roller **Bolt Mortice Lock**

S726/46 S726/51

- Backset: 40mm 85mm spindle or cylinder separation
- Forend: SS

www.svlvan.co.nz



## rebated forend kits



#### **Rebated Forend Kit**

#### S735R

- Suits: S735 euro profile lock & S795 5 lever mortice lock
- Finishes: Satin Brass, Nickel Matt



#### **Rebated Forend Kit**

#### S717R

- Suits: S717 3 lever mortice lock
- Finishes: PB, CP



#### **Rebated Forend Kit**

S726R

- Suits: S726, S785, 200N, 741 & SL36E euro cylinder mortice locks
- Finish: SS



#### Mortice Latch or **Deadbolt Rebated Forend Kit** MLR1

- Suits: Houston, Denver, Newton, Oakland, Quest, Richmond, Seattle, Vita, MLS latches EDB1, EDB2, EDB5, EDB6 & S201
- Finish: SCP

## latches & bolts

## 🚯 sylvan

## ()) sylvan





#### Mortice Latch ML7

- 70mm backset
- 7.6mm square follower · Produced in high strength
- nylon • Finishes: Brown, White
- $\bullet$   $\bigcirc$

**Tubular Latch** 

Passage Latch

• Finish: SS

Adjustible 60-70mm

EC606.SS



## Mortice Latch

MLS

**Tubular Latch** 

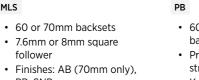
Entrance Latch

• Finish: SS

Adjustible 60-70mm

EC606ET.SS

- 7.6mm or 8mm square follower • Finishes: AB (70mm only),
- PB, SNP





## Privacy Bolt

• 60 or 70mm adjustable

- backsets Produced in high strength nylon
- Knob Finishes: GP, Pine, Rimu, SCP, White, SNP





Roller Bolt

roller ball

• Externally adjustable

• Finishes: CP, PB, SCP

RB601

#### **High Rotation Tubular Extension Latch** MLS127

- Suitable for use with Sylvan Globe knobsets
- 127mm backset
- 8mm square follower • Finish: SS



#### Cylindrical Latch EC60 EC70

- 60 or 70mm backsets
- · Suits Sylvan cylindrical entrance, bathroom & passage sets • Deadlocking latch available
- for entrance set • Finishes: PB. SS



#### **Extension Latch** EC90

- EC127 • 90 or 127mm backsets
- entrance sets
- PB, SS



- Suits Sylvan cylindrical
- Finishes: 90mm CP 127mm





## **Bathroom Bolt**

I-BATH 2 I-BATH 70

- 60 or 70mm backsets 6mm square follower Use with Sylvan privacy turns
- on page 20 • Forend finish: BSS

## Magnetic Latch

- MLSM
- 60mm backset
- Tools available
- MLSMBK
- Finish: SS





- Adjustable striker
- Smooth latch operation
- Privacy option available





#### Stainless Steel Extended Strike Plate STRIKE785

- Overall: 50mm width
- Suitable for use with Sylvan S785 euro mortice lock
- Strike plates are handed
- Finish: SS

#### Striker Plate STRIKE735

## • Overall: 60mm

- Height: 176mm
- For use with: 735 and 795 locks
- Finish: SS

#### Spindles

• All spindles are 7.6 x 7.6mm

- SPLS135. SPLSM steel material
- SPL,SPW Plastic material







## striker plates & lock accessories



#### Striker Plate

#### ECSTRIKE

- Overall: 45mm
- Height: 57mm
- Finishes: SS, PB



Striker Plate ecstriket

- Overall: 39mm
- Finish: SS



#### Striker Plate

#### STRIKER52

- Overall: 50mm
- Height: 57mm
- Finish: SS



#### **Striker Plate** STRIKERT46

- Overall: 46mm
- Height 70mm
- Finish: SS

#### Mortice Lock Kit for French Doors S785FDKIT

- Kit includes
- S785 Euro cylinder mortice 45mm lock
- S726R Rebate kit
- Euro Cylinder and turn 5 pin 68mm





## euro cylinders

## () sylvan





#### Euro Profile Single Cylinder & Thumb Turn S725TT

• Available in 5 or 6 pin cylinders

 $\bullet \bullet \bullet \bullet \bullet$ 

- 5 pin, 60mm or 68mm overall length
- 6 pin, 70mm overall length
- Finishes: SNP, PB, CP, Black, Graphite



## Euro Profile Double Cylinder

#### S725DBL

- Available in 5 or 6 pin cylinders
- 5 pin, 60mm or 68mm overall length • 6 pin, 70mm overall length
- Finishes: SNP

ALIKE C4







#### DS6 • 26.3mm high Floor mounted • Finishes: CP, SCP





#### Euro Profile Cylinder Bathroom Turn & Emergency Release S725BKTT

- 70mm overall length
- Finishes: SNP



#### Euro Profile Half Cylinder

#### S725/45

- 6 pin, 45mm overall length
- Finishes: SNP





DS20

• 25.4mm high

• Finish: SCP

Floor mounted



- DS26
- 40mm high
- Floor mounted • Finish: SNP



- DS34
- 60mm high
- Floor mounted
- Secured by Dynabolt
- Finish: SNP

## Euro Profile Half Cylinder & Turn S725TT/40 S725TT/45

- 40mm or 45mm overall length
- Finishes: SNP

38







- Floor mounted
- Secured by Dynabolt
- Finish: SNP, Black
  - •

**C**4





- Finish: SNP





DS33





## door stops



#### DS9A

- DS9A 70mm high
- Floor mounted
- Finish: SA





#### DS30

- 70mm high
- Floor mounted
- Finish: SNP







#### DS38

- 38mm (w) x 40mm (h), 50mm Rubber
- Floor mounted
- Secured by Dynabolt
- Finish: SNP, Black



## door stops

## () sylvan





## DS22

- 76mm high Floor mounted
- Suitable for external use
- Finish: 304 Grade SS





- 76.6mm length
- Wall mounted
- Socket hold-back
- Finishes: CP, PB, SCP



#### DS4

- 75.5mm length
- Wall or Floor mounted
- Magnetic hold-back
- Finishes: CP, PB, SCP



- 75mm length



- Finish: 304 Grade SS
- Trade 10 Pack available











• 92.5mm length including magnet

Wall mounted

Magnetic hold-back

• Finishes: CP, PB, SCP

#### DS37

- 75mm length
- Wall or Floor mounted
- Magnetic hold-back
- Finishes: SS



- 108mm length • Wall mounted
- Finish: SNP





# • Finish: 304 Grade SS

10 pack

**10** PACK

DS14

• 75mm length

Wall mounted





- Wall mounted
- Finish: SNP
- Trade 10 Pack available





DS16

- 98mm length including catch
- External wall mounted
- Finish: SCP





www.svlvan.co.nz

DS17

• 91.6mm high including catch

- External floor mounted
- Finish: SCP , Black

 $\bullet$   $\bullet$ 





## door stops



#### DS29

- 110mm length
- Wall mounted
- Finish: SS





#### DS19

- 52.8mm high
- Packer (for use with DS17)







#### DS18

- 64mm length including catch
- External small wall mounted
- Finish: SCP

## flush pulls

# 🚺 sylvan

# 🚺 sylvan

flush pulls



SFP2

- 65mm overall • Finish: BSS







SFP15

- 102mm overall
- Finish: BSS



SC11.100 • 110mm overall

SFP6.L SFP6.S

• Finish: SNP

• 49.3mm or 41.2mm overall

• Finishes: SNP







SFP12

• 29mm overall

• Finish: SNP

• Sliding door finger pull



SFP3

• Finish: BSS



SFP4

• 102mm overall

Finish: BSS

SFP8

- 146mm between centres
- Finish: SNP





- 101mm overall
- Finish: SNP



SFP7

• 101mm between centres • Finishes: CP, PB, SNP  $\bullet \bullet \bullet$ 



SFP • 100mm between centres • Finishes: AB, CP, PB, SCP  $\bullet \bullet \bullet \bullet$ 

Face fixed flush pulls are supplied with screws, all others are secured using a strong adhesive (e.g. liquid nails)









• 46mm or 32mm overall Finish: SNP





#### SFP14

- 160mm and 224mm overall
- Passage Kits available: 2x
   Pulls 1x End Pull SFP14.SKIT -SFP14.MKIT
- Finish: SNP, Black
- $\bullet$









## cavity sliders

## () sylvan





## For Cavity Doors Passage Set

- SDPPS
- Suits door thickness 33mm to 38mm • Finishes: CP, PB, SS



#### For Cavity Doors Bathroom Set SDPBK

- Suits door thickness 33mm to 38mm
- Finishes: PB, SS

#### **Cavity Slider**

#### C3

- Entrance, Privacy & Passage functions
- Suitable for 35-45mm door thickness
- 50mm backset
- Solid diecast construction
- Includes door edge finger pull
- Adjustible striker plate
- Integrated emergency release (privacy)
- 3 Keys included (entrance)
- Includes fixing instructions • Finishes: Black, Satin Nickel, Satin Brass & Graphite
- $\bullet \bullet \bullet \bullet$



- 54mm hole required
- Passage and Privacy options available
- Flush design for total door retraction
- Suits door thickness 32mm to 42mm
- 60mm backset
- Finish: 304 grade stainless steel, Black
- ••



- Passage and Privacy options available
- Flush design for total door retraction
- Suits door thickness 32mm to 42mm
- 60mm backset
- Finish: 304 grade stainless steel





СЗВК.В

www.svlvan.co.nz

C3ET.SNP

## cavity sliders



## components

## 🚯 sylvan

## () sylvan


UF4











54mm

#### Adapter plate to cover 54mm hole

- For use with Sylvan Centro
- Round: 65mm diameter, 2 holes at 42mm B/C
- Square: 65mm square
- Sold in pairs
- Not suitable for use with Centro Privacy option

1 and

- Finish: SS



UF5 installed on Centro Andora lever handle



Adjustable strength 23mm magnetic catch

#### MC1

- Can be used anywhere a roller catch would normally be fitted
- · No latch noise when opening door
- Completely concealed when door closed
- Easy fit stainless steel housing cup makes installation quick and tidy
- Power adjustment packers supplied
- Note: 25mm Forstner bit available if required MCFB25





Mini 12mm concealed magnetic catch

#### MC4

- Ideal for use on cabinets
- Easy fit housing cups
- Self adhesive stainless steel cover plates
- Drill in rubber buffers
- · Suitable for use on door thicknesses of 16mm to 30mm

• Drill in rubber buffers • Note: additional packers are available

• Easy fit housing cups

magnetic catch

packers

MC3

MC3Pack



#### • 25mm forstner bit for use with the Sylvan magnetic catch. MC1

#### Bolt.SS

#### BOLT.SS

- 304 Grade Stainless Steel
- Bolt throw 15mm
- Width 25mm
- Length 150mm • Finishes: SS, PB



Through-bold fixing kit

UF54

## Door Guard

#### DG1

- Height adjustable packers
- Rubberised arm for smooth operation
- Ergonomically designed
- Designed for New Zealand requirements
- Finish: SNP





## magnetic catch



#### Adjustable strength 23mm magnetic catch

#### MC2

- Can be used anywhere a roller catch would normally be fitted
- No latch noise when opening door
- Completely concealed when door closed
- Note: 25mm Forstner bit available if required



#### Extra heavy duty concealed

• Suitable for use on doors that require secure closing without latching · Includes stainless steel power adjustment

Self adhesive stainless steel cover plates



#### Magnetic Catch with free forstner bit - 8 pack

MC5

- Can be used anywhere a roller catch would normally be fitted
- No latch noise when opening door
- Completely concealed when door closed



Magnetic Latch Centering Tool

## banister bracket

## () sylvan

316 🕕



#### Wall Mounted Banister Bracket

#### BB1

- Designed: In New Zealand for New Zealand homes
- Construction: Sturdy zinc die-cast construction, independently load tested by SGS materials testing • Compliance: With NZ building
- code, access routed D1/AS1 • Finish: SCP



#### Wall Mounted Banister Bracket BB3

- Designed: In New Zealand for New Zealand homes
- Construction: Sturdy zinc die-cast construction,
- independently load tested by SGS materials testing • Compliance: With NZ building
- Finish: CP, SCP, Black, SNP
- $\bullet \bullet \bullet \bullet$



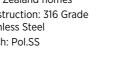
#### Wall Mounted Banister Bracket

## BB5

- Designed: In New Zealand for New Zealand homes Construction: 316 Grade
- Stainless Steel • Finish: Pol.SS

#### 

- code, access routed D1/AS1



#### BB8.SS • Suitable for use with low voltage led wiring (not included)

**Banister Bracket** 

Wall Mounted LED Ready

- Designed to accept cabling so hand rail can be back lit
- Designed in New Zealand for New Zealand homes
- Suitable for round profile handle rail section, exterior and interior use • Produced in 316 Grade
- Stainless Steel Brushed Stainless Steel finish



#### Upright Banister Bracket BB6

- Designed: In New Zealand for New Zealand homes • Construction: 316 Grade Stainless Steel
- Finish: Pol.SS







#### Upright Banister Bracket BB2

- Designed: In New Zealand for New Zealand homes
- Construction: Sturdy zinc die-cast construction, independently load tested by SGS materials testing
- Compliance: With NZ building code, access routed D1/AS1 • Finish: SCP



#### **Upright Banister Bracket** BB4


- Designed: In New Zealand for New Zealand homes • Construction: Sturdy zinc die-cast
- construction, independently load tested by SGS materials testing
- Compliance: With NZ building code, access routed D1/AS1
- Finish: CP, SCP, SNP
- $\bullet \bullet \bullet$



# **ISEO**<sup>°</sup>

# **ISEO**

## panic exit devices



## security hardware



#### Libra Smart Oval Cylinder

#### 82K39OVAL

- Stand alone electronic oval cylinder
- Fits Oval profile cylinder locks
- No wiring required
- 3 year manufacturer's warranty
- Battery life 1 year
- Passage function friendly
- Able to communicate with smart phone, RFID cards and electronic key tags
- Range of communication between phone and cylinder: 10 metres
- Suitable for exterior doors IP66 rated
- Stores up to 300 users
- Able to communicate with most iPhone and Samsung smart phones
- Free app available (ISEO ARGO)

#### Libra Smart Euro Cylinder

#### 82K

- Stand alone electronic euro cylinder
- Fits European profile cylinder locks
- No wiring required
- 3 year manufacturer's warranty
- Battery life 1 year
- Passage function friendly Able to communicate with smart phone, RFID cards, electronic key tags
- Range of communication between phone and cylinder 10 metres
- Suitable for exterior doors IP66 rated
- Stores up to 300 users
- Cylinder body lengths available are 70, 80 and 90mm
- Able to communicate with most iPhone and Samsung smart phones
- Free app available (ISEO ARGO)
- Available with black reader and Satin Nickel turn



EUROPE

EUROPE

## security hardware



# **ISEO**<sup>°</sup>



## mortice locks



Iseo Open Case Mortice **Aluminium Frames** 

- 85mm cylinder spacing
- Operated with optional
- Deadbolt has a 15mm throw
- Stainless Steel faceplate
- Includes strike plate



- Rotating/drop deadbolt with a 24mm throw Available in
- 25, 30, 35mm backsets
- Reversible and adjustable latch bolt 10 to 15mm
- 85mm euro cylinder spacing
- Front plate 290 x 24 x 3mm
- Stainless Steel faceplate · Strike plate sold separately,
- item code 781Strike

#### Mortice Latch 749

- Available in 30mm backset
- Reversible latch
- 85mm cylinder spacing
- Front plate 238 x 22 x 3mm
- Stainless Steel faceplate
- For use on doors
- requiring passage mode Can be used for patio function
- and for use on doors requiring auto latching ie, pool areas
- Strike plate sold separately, item code 781Strike

52

- Lock Suitable for 741 Reversible latch
  - Available in
  - 20, 25, 30, 35mm backsets

  - euro profile cylinder
  - Front plate 238 x 22 x 3mm





#### **Roller Catch** 7640

- Adjustable protrusion of roller catch
- Heavily sprung Strike plate included
- Finish: NP

## security hardware



#### Iseo Parrot Beak Mortice Lock for Sliding Doors 7814

- Available in
- 30. 35mm backsets Hook deadbolt has 8mm
- clearance with a 18mm throw • Front plate 290 x 24 x 3mm
- Stainless Steel faceplate
- Strike plate sold separately, item code 7814Strike



EUROPE

#### **Iseo Parrot Beak Mortice** Lock for Sliding Doors

78147

- Available in 35mm backset
- Hook deadbolt has 14mm clearance with a 24mm throw
- Front plate 290 x 24 x 3mm
- Stainless Steel faceplate
- Strike plate sold separately, item code 7814Strike







#### Iseo closed case mortice lock suitable for aluminium and wooden frames

200N

- Reversible latch
- Available in 40 mm backset
- 85mm cylinder spacing
- Operated with optional euro profile cylinder
- Front plate 238 x 22 x 2.7 mm
- Double throw deadbolt -20mm throw
- Includes striker plate
- Stainless steel finish

## security hardware

**ISEO**<sup>°</sup>

# **ISEO**<sup>°</sup>

## striker plates



#### Striker plate for the 723 Performa divator

#### 723DSTRIKE

- Height:132mm
- Width:24mm
- Finish: SS
- Iseo ref: 38220



#### Striker Plate for Perfoma lock

#### 723STRIKE

- Height: 180mm
- Width: 24mm
- Finish: SS
- Iseo ref: 38230



#### Strike plate for Performa roller kit 33092

- Height: 179mm
- Width: 20mm
- Finish: SCP
- Iseo ref 33092



MADE IN

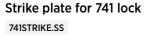
#### Striker Plate for 7814 Parrot Beak lock 7814STRIKE

- Height: 132mm
- Width: 22mm
- Finish: SS
- Iseo ref: 38021



#### Striker plate for 781 Swing bolt

- 781STRIKE
- Height: 180mm
- Width: 24mm • Finish: SS
- Iseo ref: 38030



- This item is included with the lock
- Reversible • Finish: SS

#### Armoured Lock 678

- Cylinders not included
- Latch reversible
  - 30mm bolt throw
  - 63mm Backset
  - Adjustible Rod Length 455-675mm

00

· Optional deadbolts available to make three point locking



#### Iseo Stainless Steel Electric Gate Lock 52031 R / 52032 L

- Suitable for exterior gates
- Backset 60mm
- Lock body produced in 304 grade Stainless Steel
- Optional Stainless Steel mounting plate also available
- Left and right options available not reversible
- Self locking latch bolt
- Inside red button can be deactivated by inside cylinder for use on an open gate
- Replacement solenoids available
- 12 volt AC, 15 wattsv



## security hardware



#### Mid Rail Lock 704

#### 704

- 80mm backset to oval cylinder
- Suitable for aluminium doors with mid rail
- Operated by oval cylinder
- Deadbolt with 9mm throw with built-in latchbolt
- Alternative to knobset being fitted at 127mm

**ISEO**<sup>°</sup>

# **ISEO**<sup>°</sup>

## cylinders & escutcheons



## F5 5 pin Euro Cylinder and Turn

#### 8289

- 70.6mm cylinder length
- F5 key blanks available
- Finish: NP



## F5 Euro Double Cylinder

#### 8209

- 70.6mm cylinder length
- Key alike available
- F5 key blanks available
- Finish: NP



#### Mini 5 pin Oval Cylinder and turn

#### 8350

- 54.6mm cylinder length
- Suits ISEO 704 mid rail lock
- Key blanks available
- Finish: NP, PB





#### 4202

· Euro escutcheon · Finish: Anodised Aluminium



#### F6 6 pin Euro Cylinder and Turn

#### 8189

- 70.7mm cylinder length
- F6 key blanks available
- Finish: NP



#### F6 Euro Double Cylinder

- 8199
- 70.7mm cylinder length
- Key alike available
- F6 key blanks available (21059)
- Finish: NP



#### Mini 5 Pin Oval Double Cylinder

#### 8300

- 54.6mm cylinder length
- Suits ISEO 704 mid rail lock
- Key blanks available (20159)
- Finish: NP, PB



## **ISEO Escutcheon** 4203

- · Euro escutcheon
  - Finish: SS



#### Hydraulic Door Closer, standard arm

#### IS110

- Hydraulic door closer, can be fitted to all types of doors, up to 100kg in weight and 1100mm in width
- · Adjustment: closing speed, latching action or silent closing, back check
- RV force: EN 2-4
- Finish: Silver, Black





Ω



## Hydraulic Door Closer, slide track

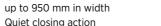
#### IS65

- Hydraulic door closer, can be fitted to all types of doors,
- Quiet closing action

# Hydraulic Door Closer

- IS115
- in width.
  - For internal doors and doors opening outwards
  - For single action doors
  - Force EN 2 4
  - 2 year warranty
  - Finish: Silver, Black
  - ••





### • RV force EN 3

• Finish: Silver, Black

#### ••

## security hardware



#### Hydraulic Door Closer, standard arm

IS310

- Hydraulic door closer, can be fitted to all types of doors, up to 160kg in weight and 1400mm in width
- Adjustment: closing speed, latching action or silent closing, back check, delayed closing action
- Force: EN 3-6
- Finish: Silver, Black







#### • Can be fitted to all types of doors, up to 100kg in weight and 1000mm

#### Hydraulic Door Closer

IS315

- Can be fitted to all types of doors, up to 160kg in weight and 1400mm in width.
- For internal doors and doors opening outwards
- For single action doors
- Force EN 3 5

• •

- 2 year warranty
- Finish: Silver, Black



### IS9100 Automatic Swing Door Operator

#### IS9100

- · Ideal for use in the Medical or Aged care sectors.
- Suitable for use on doors up to 120kg in weight and 700mm in wide. - with an upgrade card available to increase the capacity to 160kg in weight and 1100mm in width
- For single action doors
- RV Force EN 2 4
- 2 year warranty • Finish: Silver



notes

## () sylvan



#### door handing **DOOR OPENING IN** RIGHT LEFT HAND HAND INSIDE OUTSIDE **DOOR OPENING OUT** OUTSIDE RIGHT INSIDE LEFT HAND HAND leverset functions Entrance Lock BK Bathroom Lock Latch bolt operated by key from For bedroom, bathroom or toilet. outside, by lever inside. Inside push button locks outer lever. Coin operated emergency Inside handle always active. release. Deadlocking latch bolt. **C**4 CARING FOR THE FINISH OF YOUR HANDLES: **PS** Passage Latch D Dummy Trim The plated finishes of polished brass, gold, black, black nickel plate, Fixed lever for wardrobe and For interior doors not requiring are all classified as soft finishes. cupboard doors. Use with roller locking. Levers are always active. . It is essential that no cleaning products are sprayed onto items that bolt, magnetic catch or similar. have a black finish as cleaning products will damage the finish. Polished Brass and Stainless steel products do require a little bit of TLC from the homeowner, to ensure the finish remains in it's purchased condition. Sea salt, dust, oil from hands and environmental conditions can cause specs or discolouration to the surface. It is essential that these surfaces are cleaned regularly (every 3 months) with a soft cloth and mild soapy water. Or for Stainless steel products use a stainless steel cleaner and lanolin to protect its surface.

Adapter Plates	46
Banister Brackets	48
Cavity Sliders	44-45
_ever Handles	12-29
Andora	12
Asti	14
Como	12
Lagos	17
Monza	14
Murano	14
Porto	17
Savona	12
Frento	16
Deadbolts	30
Digital Lock	4-5,9
Door Guard	46
Door Stops	39-41
Double Turns	21
Entrance Kits	10-11
	10-11
Entrance Set	18
Escutcheons	
Euro Cylinders	38
Flush Bolt	46 42-43
Flush Pulls	
French Door Kit	37
Knobsets	31-32
Amos	32
Globe	32
Quest	31
Vita	31
Knobs	33
Wooden, Metal	33
Latches, Bolts	36
Lever Handles for Aluminium Doors	27
Leo	27
Orion	27
Virgo	27
_ever Handle Sets	22-26
Beaumont	22
Denver	24
Houston	26
Newton	23
Dakland	23
Richmond	25
Rockford	22
Seattle	25
Magnetic Catch	47
Mortice Locks Sylvan	34-36
Privacy Bolts	36
Privacy Turns	20-21
Pull Handles	6-7
Push and Pull Plates	9
Rebate Kits	35
Signs	4-5
Smart Locks	4-5
Spindles	37
Striker Plates	37
Superior Hardware	57
apered	28
Linear	28
SEO Cylinders	56
SEO Door Closers	57
SEO Gate Lock	55
SEO Libra Smart	51
SEO Mid Rail Lock	55
SEO Mortice Locks	53
SEO Panic Hardware	50
SEO 3 Point Locking	52

### index



#### Keyed Alike

This product is available with a keyed alike option



#### C4 Keyway

This keys supplied with this product are C4



#### Combination Set Option

This product can be purchased in a pack with an Entrance Set and double cylinder deadbolt keyed



#### Builders Pack

This product can be purchased in cardboard box packs enabling access for trade application



#### Builders Pack Only

*This product can only be purchased in cardboard box packs (not available in blister pack)* 



#### Buy NZ Made

This product has been produced in New Zealand



#### 316 Stainless Steel

This product has been produced in 316 Stainless Steel and is suitable for marine or high salt areas



#### Fire Rated

This product has a fire rating as standard to specific doors, please refer to door manufacturer for more information.





- Spindle DiameterThis product is
- This product is able to be used in existing spindle holes from 10 to 30mm in diameter.
- Spindle Diameter
  This product is able to be used in 54mm diameter hole.



Spindle Diameter • This product is able to be used in 20mm diameter hole.



#### Warranty

• Subject to conditions and exclusions. See www.sylvan.co.nz for full warranty details.

Special Finishes

 \*2 Year Finish Warranty applies to Black products for normal use, excludes scratching or damage from cleaning products.

Antique Brass		
Black		
Brushed Stainless Steel		
Chrome Plate		
Graphite		
Gold Plate		

PB	Polished Brass
PSS	Polished Stainless Steel
SA	Satin Aluminium
SCP	Satin Chrome Plate
SNP	Satin Nickel Plate
SS	Satin Stainless Steel



# **Sylvan**<sup>®</sup>

# GDRutter



Head Office: Box 100183, North Shore City, Auckland 0745, New Zealand

Physical Address: 127 Diana Drive, Glenfield, Auckland 0627, New Zealand Ph: +64 9 444 5359 FreeFax: 0800 479 5826 Email: sales@gdrutter.co.nz FreePhone: 0800 279 582



www.sylvan.co.nz